

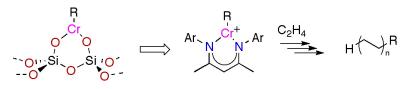
Communication

A Chromium Catalyst for the Polymerization of Ethylene as a Homogeneous Model for the Phillips Catalyst

Leonard A. MacAdams, Gerald P. Buffone, Christopher D. Incarvito, Arnold L. Rheingold, and Klaus H. Theopold

J. Am. Chem. Soc., 2005, 127 (4), 1082-1083 DOI: 10.1021/ja043877x • Publication Date (Web): 07 January 2005

Downloaded from http://pubs.acs.org on March 24, 2009



Phillips catalyst

homogeneous model

More About This Article

Additional resources and features associated with this article are available within the HTML version:

- Supporting Information
- Links to the 12 articles that cite this article, as of the time of this article download
- Access to high resolution figures
- Links to articles and content related to this article
- Copyright permission to reproduce figures and/or text from this article

View the Full Text HTML





Published on Web 01/07/2005

A Chromium Catalyst for the Polymerization of Ethylene as a Homogeneous Model for the Phillips Catalyst

Leonard A. MacAdams, Gerald P. Buffone, Christopher D. Incarvito, Arnold L. Rheingold, and Klaus H. Theopold*

Center for Catalytic Science and Technology, Department of Chemistry and Biochemistry, University of Delaware, Newark, Delaware 19716

Received October 7, 2004; E-mail: theopold@udel.edu

In pursuit of a homogeneous model system for the heterogeneous Phillips catalyst for olefin polymerization, we have turned to chromium coordinated by "nacnac" ligands ((Ar)2nacnac = 2,4-pentane-*N*,*N*'-bis(aryl)ketiminato). The bidentate coordination with hard N-donors approximates the proposed binding of chromium to the silica surface via two oxygen linkages, while the N-substituents allow for steric protection of the active site. While our initial experiments using the (Ph)2nacnacCr(III) fragment demonstrated catalytic activity, subsequent attempts to isolate a well-defined single-site catalyst were thwarted by disproportionation and orthometalation reactions. Herein we describe the structural characterization and reactivity of a cationic chromium alkyl catalyst that is active in the absence of any cocatalyst.

Addition of (2,6-Me₂Ph)₂nacnacLi to a slurry of CrCl₃(THF)₃ in THF yielded the dichloride (2,6-Me₂Ph)₂nacnacCrCl₂(THF)₂ (1). Reaction of 1 with lithium alkyls in ether produced the neutral dialkys (2,6-Me₂Ph)₂nacnacCr(THF)Me₂ (2), (2,6-Me₂Ph)₂nacnacCr(CH₂SiMe₃)₂ (3, see Scheme 1), and (2,6-Me₂Ph)₂nacnacCr(Bn)₂ (4), all of which have been structurally characterized. 2 adopts

Scheme 1. Synthesis of (2,6-Me₂Ph)₂nacnacCr(III) Alkyls

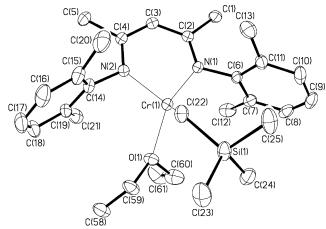


Figure 1. Molecular structure of **6** (the BARF anion has been omitted for clarity). Selected bond distances $[\mathring{A}]$ and angles [°]: Cr(1)-C(22), 1.930(3); Cr(1)-O(1), 2.056(2); Cr(1)-N(1), 1.934(3); Cr(1)-N(2), 1.930(3); N(1)-Cr(1)-N(2), 89.77(11); O(1)-Cr(1)-C(22), 95.55(13).

a square pyramidal geometry, while **3** and **4** are rare examples of pseudotetrahedral Cr(III) complexes.

Despite their coordinative and electronic unsaturation-four-coordinate **3** has an 11-electron configuration-none of the neutral dialkyls reacted with ethylene. This is in notable contrast to Cp*Cr-(CH₂SiMe₃)₂, an analogue of **3** that polymerizes ethylene at low temperatures and pressures.⁴ Even formation of a cationic nacnac chromium alkyl does not guarantee catalytic activity. Thus, square pyramidal [(2,6-Me₂Ph)₂nacnacCr(THF)₂Me]BPh₄ (**5**), which was prepared by protonolysis of **2** with 1 equiv of HNEt₃BPh₄, did not exhibit any polymerization activity. Once again, we note the contrast to related [Cp*Cr(THF)₂Me]BPh₄, a functional homogeneous model for the Union Carbide catalyst.⁵

However, treatment of **3** with $H(OEt_2)_2^+BARF^-$ ($BARF^-$ = $B(3,5-(CF_3)_2C_6H_3)_4^-$) in dichloromethane resulted in loss of 1 equiv of SiMe₄ and concomitant formation of the brown ether adduct [(2,6-Me₂Ph)₂nacnacCr(OEt₂)CH₂SiMe₃]BARF (**6**), which could be recrystallized from CH₂Cl₂/pentane. The molecular structure of **6** has been determined by X-ray diffraction, and the result is depicted in Figure 1.⁶

6 adopted distorted tetrahedral coordination of chromium, with the N(1)-Cr(1)-O(1) angle of 136° representing the largest deviation from the ideal tetrahedral angle. The metal-ligand bond distances are rather short, befitting the cationic nature and low coordination number of **6**. The ¹H NMR spectrum of **6** exhibited isotropically shifted and broadened resonances, as expected for a paramagnetic chromium(III) species, and the effective magnetic moment of $\mu_{\rm eff}$ (295 K) = 4.1(1) $\mu_{\rm B}$ is consistent with three unpaired electrons of a Cr(III) (d³) ion in the inevitable high-spin configu-

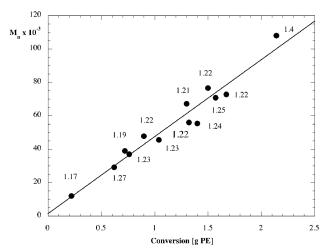


Figure 2. Plot of M_n of various polyethylene samples vs ethylene conversion (0.036 mmol 6, $p_{\text{ethylene}} = 10-40$ psig). Numbers denote M_w/M_n for each sample.

ration. 6 did not lose the coordinated ether upon prolonged exposure to high vacuum.

Exposure of CH₂Cl₂ solutions of 6 at room temperature to ethylene (10-40 psig, 5-25 min) resulted in an immediate color change from brown to green, and seconds thereafter solid polyethylene precipitated. Polymer yields indicated a "moderate" average activity of 22(8) g PE/mmol·h·atm,7 decreasing slightly with reaction time. ¹³C NMR revealed only trace levels of methyl branches (<0.2 Me/1000 C). The low polydispersities of the polymers thus obtained $(M_w/M_n \approx 1.2)$ and the dependence of the polymer molecular weight (M_n) on conversion (see Figure 2) suggest that the process has at least some of the features characteristic of a living polymerization.8 There are few homogeneous catalysts for the polymerization of ethylene thought to be living;9 to our knowledge none involve chromium.¹⁰ Polymer produced at higher ethylene pressure (300 psig) exhibited a somewhat broader molecular weight distribution ($M_{\rm w}/M_{\rm n}=1.73$); however, this may be attributable to the effects of the pronounced exotherm observed in this experiment (20 °C to 75 °C within the first minute).

Our model system reproduces the Phillips catalyst's ability to produce "linear low-density polyethylene" (LLDPE) by copolymerization of ethylene with α -olefins. Thus, **6** catalyzed the copolymerization of ethylene with 1-hexene. NMR analysis of a polymer produced in the presence of 1-hexene (20 g of 1-hexene in 30 mL of CH₂Cl₂, 200 psig C₂H₄) showed the presence of 103 butyl side chains per 1000 backbone carbons. Remarkably, its polydispersity ($M_{\rm w}/M_{\rm n}=1.78$) is similar to that of the homopolymer, and the molecular weight ($M_{\rm n}=108\,000$) is even larger.

We suggest that the active species in these polymerizations is the three-coordinate nine-electron species $[(2,6-Me_2Ph)_2$ nacnac-CrCH₂SiMe₃]⁺ (**A** in Scheme 1) rather than the four-coordinate ether adduct **6**. Several lines of evidence support this notion. First, addition of 1 equiv of THF to **6** yields catalytically inactive $[(2,6-Me_2Ph)_2]$

Me₂Ph)₂nacnac Cr(THF)CH₂SiMe₃]BARF. Furthermore, addition of small amounts of Et₂O to catalyst solutions significantly decreases their activity. Finally, dilution of the catalyst increased its specific activity; i.e., the effect expected due to a concentration-dependent shift of a dissociation equilibrium.

Three-coordinate cationic Cr(III) alkyls supported by bidentate nitrogen ligands catalyze the polymerization of ethylene and the copolymerization of ethylene with α -olefins. Therefore, we suggest that a species akin to $\bf A$ represents a reasonable candidate for the active surface species of the heterogeneous Phillips catalyst. Further studies concerning the effect of charge, formal oxidation state, and ligand structure on the reactivity of chromium alkyls with olefins will be the subject of future publications.

Acknowledgment. This research was supported by grants from the NSF (CHE-0132017) and Chevron Phillips Chemical Co.

Supporting Information Available: Experimental and characterization details for **1**–**6** (PDF); X-ray structural data for **6** (CIF). This material is available free of charge via the Internet at http://pubs.acs.org.

References

- (1) (a) Hogan, J. P. J. Polym. Sci., Polym. Chem. Ed. 1970, 8, 2637–2652.
 (b) McDaniel, M. P. Adv. Catal. 1985, 33, 47–98.
- (2) (a) Kim, W. K.; Fevola, M. J.; Liable-Sands, L. M.; Rheingold, A. L.; Theopold, K. H. Organometallics 1998, 17, 4541-4543. (b) MacAdams, L. A.; Kim, W. K.; Liable-Sands, L. M.; Guzei, I. A.; Rheingold, A. L.; Theopold, K. H. Organometallics 2002, 21, 952-960. (c) Theopold, K. H.; MacAdams, L. A.; Puttnual, C.; Buffone, G. P.; Rheingold, A. L. Polym. Mater. Sci. Eng. 2002, 86, 310.
- (3) For related chromium chemistry see: (a) Gibson, V. C.; Maddox, P. J.; Newton, C.; Redshaw, C.; Solan, G. A.; White, A. J. P.; Williams, D. J. J. Chem. Soc., Chem. Commun. 1998, 1651–1652. (b) Gibson, V. C.; Newton, C.; Redshaw, C.; Solan, G. A.; White, A. J. P.; Williams, D. J. Eur. J. Inorg. Chem. 2001, 1895–1903.
- (4) Heintz, R. A.; Leelasubcharoen, S.; Liable-Sands, L. M.; Rheingold, A. L.; Theopold, K. H. Organometallics 1998, 17, 5477-5485.
- (5) Thomas, B. J.; Noh, S. K.; Schulte, G. K.; Sendlinger, S. C.; Theopold, K. H. J. Am. Chem. Soc. 1991, 113, 893–902.
- (6) Crystal data for 5: $C_{61}H_{58}BCrF_{24}N_{20}Si$, $M_w = 1381.99$, space group P2(1)/c, a = 13.628(2) Å, b = 25.586(4) Å, c = 18.371(3) Å, V = 6405.4(16) Å, Z = 4, D = 1.433 g cm⁻³, $\mu(\text{MoK}\alpha) = 3.09$ cm⁻¹, F(000) = 2820, T = 203 K, 15 198 independent reflections, R1 = 0.0747, wR2 = 0.2154.
- (7) Britovsek, G. J. P.; Gibson, V. C.; Wass, D. F. Angew. Chem., Int. Ed. 1999, 38, 429–447.
- (8) Coates, G. W.; Hustad, P. D.; Reinartz, S. Angew. Chem., Int. Ed. 2002, 41, 2236–2257
- (9) (a) Brookhart, M.; Volpe, A. F., Jr.; De Simone, J. M. Polym. Prepr. Am. Chem. Soc. Div. Polym. Chem. 1991, 32, 461-462. (b) Brookhart, M.; DeSimone, J. M.; Grant, B. E.; Tanner, M. J. Macromolecules 1995, 28, 5378-5380. (c) Mashima, K.; Fujikawa, S.; Urata, H.; Tanaka, E.; Nakamura, A. J. Chem. Soc., Chem. Commun. 1994, 1623-1624. (d) Gottfried, A. C.; Brookhart, M. Macromolecules 2001, 34, 1140-1142.
 (e) Matsugi, T.; Matsui, S.; Kojoh, S.; Takagi, Y.; Inoue, Y.; Fujita, T.; Kashiwa, N. Chem. Lett. 2001, 566-567. (f) Makio, H.; Kashiwa, N.; Fujita, T. Adv. Synth. Catal. 2002, 344, 477-493. (g) Matsugi, T.; Matsui, S.; Kojoh, S.; Takagi, Y.; Inoue, Y.; Nakano, T.; Fujita, T.; Kashiwa, N., Macromolecules 2002, 35, 4880-4887. (h) Mitani, M.; Mohri, J.; Yoshida, Y.; Saito, J.; Ishii, S.; Tsuru, K.; Matsui, S.; Furuyama, R.; Nakano, T.; Tanaka, H.; Kojoh, S.; Matsugi, T.; Kashiwa, N.; Fujita, T. J. Am. Chem. Soc. 2002, 124, 3327-3336. (i) Mitani, M.; Nakano, T.; Fujita, T. Chem. Eur. J. 2003, 9, 2397-2403. (j) Reinartz, S.; Mason, A. F.; Lobkovsky, E. B.; Coates, G. W. Organometallics 2003, 22, 2542-2544.
- (10) For a living ethylene oligomerization system containing Cr, see: (a) Mani, G.; Gabbai, F. P. Angew. Chem., Int. Ed. 2004, 43, 2263–2266. (b) Ganesan, M.; Gabbai, F. P. Organometallics 2004, 23, 4608–4613.

JA043877X